

Huck 360[®] Advanced Fastening System

Free-spinning installation Absorbs high spike loads Vibration and fatigue resistant

3/8″ – 1-3/8″, 10mm – 36mm







Huck 360° System

The Engineered Nut-and-Bolt Fastening System from the Leader in Vibration-Resistant Fastening, Huck

The goal was simple: to design a high-strength bolting system that resists vibration loosening, no matter how extreme the environment. This system should offer quick installation and removal with conventional tools, deliver superior fatigue strength, and hold tight under high spike loads.

The result is the Huck 360°, the most advanced nut-and-bolt fastening system you'll find on the market today. Easy to install, the Huck 360 fastening system is engineered to be virtually maintenance free and resistant to vibration, even under extreme conditions.



The Difference is In the Design



The Huck 360[®] System is available in 3/8″, 1/2″, 5/8″, 3/4″, 7/8″, 1″, 1-1/8″, 1-3/8″, 10mm, 12mm, 16mm, 20mm, and 36mm.


Huck 360 stays tight under severe vibration loading by eliminating the "gap" around the crest of the bolt. When tightened, the Huck 360 fills this gap, which prevents transverse motion between the 360 nut and bolt, keeping the assembly in place.

Huck 360[®]



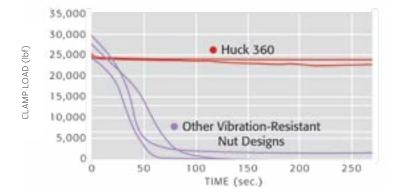
Thread flanks are locked. Nut cannot move relative to bolt.

Conventional Thread



Thread flanks can slide. Nut can move relative to bolt.





Transverse Vibration Comparison

This chart shows that once vibration begins, clamp load quickly decays with conventional nuts and bolts, while it holds constant with Huck 360.

Increased Life

Because the Huck 360 was designed with shallow, low-notch factor bolt threads (the grooves aren't rolled as deep as a conventional bolt), the effective area of the fastener itself is widened by as much as 20%, increasing tensile and fatigue strength. In fact, the Huck 360 thread delivers 5 times the fatigue life of a standard thread bolt.

Conventional Thread



Improved Fatigue Performance

Finite Element Analysis (FEA) reveals that the shallow thread form of the Huck 360 results in 27% less axial stress in the root than conventional bolt threads. Stress concentration is the primary contributing factor leading to fatigue failures.

Reduce Maintenance, Save Time

The Huck 360 installs faster and more easily than the nuts and bolts you're accustomed to using, and maintenance intervals can be extended. The Huck 360's superior fatigue strength has proven to increase equipment uptime and productivity.

Huck 360 Benefits

- Resists vibration loosening
- Withstands high spike loads
- Increases equipment uptime

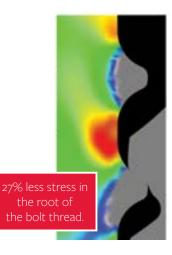
• Installs 300% faster than conventional locknuts

• Can be installed and removed with conventional tools

Huck 360 Re-Usability

A Huck 360 nut and bolt can be retightened. It can be reused if the nut and bolt set remains free spinning after removal and reuse, with the same torque requirements as the first installation.







Inch Data and Dimensions

Inch HUCK 360 Grade 8 Bolt

	57()					Т		Min. Ult.	
Diameter (inches)	DT(*)	A	В	B H D 6" or shorter		6″ or shorter	Over 6″	Tensile LBF	
3/8	12	0.639	0.557	0.303	0.372	1.14	1.39	11,600	
7/16	14	0.710	0.619	0.361	0.435	1.3	1.55	15,900	
1/2	16	0.853	0.743	0.403	0.497	1.43	1.68	21,300	
5/8	20	1.067	0.930	0.504	0.622	1.71	1.96	33,900	
3/4	24	1.277	1.113	0.604	0.746	1.97	2.21	50,100	
7/8	28	1.491	1.299	0.706	0.871	2.24	2.49	69,300	
1	32	1.704	1.485	0.790	0.995	2.51	2.76	90,900	

Additional diameters available upon request.

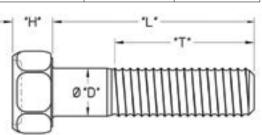
360H



DT



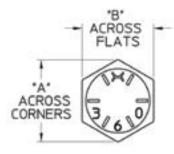






Example: 360H-DT12X125 is a HUCK 360 fastener, Hexagonal head, 3/8″ Diameter, Length 1-1/4″.

Lengt	hs and Diam	eters						
Nом.	Length Code			"L"—Undef	RHEAD LENGTH	(Inches)		
Length	(***)	DT12	DT14	DT16	DT20	DT24	DT28	DT32
1-1/4″	X125	1.250						
1-3/8″	X137	1.375						
1-1/2″	X150	1.500	1.500					
1-5/8″	X162	1.625	1.625					
1-3/4″	X175	1.750	1.750					
1-7/8″	X187	1.875	1.875					
2″	X200	2.000	2.000	2.000				
2-1/8″	X212	2.125	2.125					
2-1/4″	X225	2.250	2.250	2.250	2.250			
2-3/8″	X237	2.375	2.375					
2-1/2″	X250	2.500	2.500	2.500	2.500			
2-5/8″	X262	2.625	2.625					
2-3/4″	X275	2.750	2.750	2.750	2.750	2.750		
2-7/8″	X287	2.875	2.875					
3″	X300	3.000	3.000	3.000	3.000	3.000	3.000	3.000
3-1/4″	X325	3.250	3.250	3.250	3.250	3.250	3.250	3.250
3-1/2″	X350	3.500	3.500	3.500	3.500	3.500	3.500	3.500
3-3/4″	X375	3.750	3.750	3.750	3.750	3.750	3.750	3.750
4″	X400	4.000	4.000	4.000	4.000	4.000	4.000	4.000
4-1/4″	X425	4.250	4.250	4.250	4.250	4.250	4.250	4.250
4-1/2″	X450	4.500	4.500	4.500	4.500	4.500	4.500	4.500
4-3/4″	X475	4.750	4.750	4.750	4.750	4.750	4.750	4.750
5″	X500	5.000	5.000	5.000	5.000	5.000	5.000	5.000
5-1/4″	X525	5.250	5.250	5.250	5.250	5.250	5.250	5.250
5-1/2″	X550	5.500	5.500	5.500	5.500	5.500	5.500	5.500
5/3/4″	X575	5.750	5.750	5.750	5.750	5.750	5.750	5.750
6"	X600	6.000	6.000	6.000	6.000	6.000	6.000	6.000
6-1/4″	X625	6.250	6.250	6.250	6.250	6.250	6.250	6.250
6-1/2"	X650	6.500	6.500	6.500	6.500	6.500	6.500	6.500
6-3/4″	X675	6.750	6.750	6.750	6.750	6.750	6.750	6.750



Notes

1. Finishes: Black oiled (no suffix) or Geomet (D1 suffix)

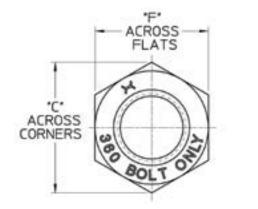
- 2. Raised or depressed Huck mark, six equally spaced bars, and Huck mark as shown
- 3. Material: Medium carbon alloy steel

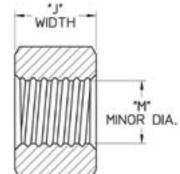
Inch Huck 360 Nut									
Diameter (inches)	R(*)	С	F	J	М	Min. Ult. Tensile LBF			
3/8	12	0.779	0.679	0.45	0.349	11,600			
7/16	14	0.848	0.739	0.525	0.407	15,900			
1/2	16	0.99	0.863	0.6	0.465	21,300			
5/8	20	1.202	1.047	0.75	0.581	33,900			
3/4	24	1.413	1.231	0.9	0.697	50,100			
7/8	28	1.625	1.416	1.04	0.805	69,300			
1	32	1.836	1.6	1.2	0.93	90,900			

Additional diameters available upon request.



Example: 360NH-R12 is a HUCK 360 Straight Hex Nut, 3/8″ Diameter.





Notes

1. Hardened washers recommended per ASTM F436 or equivalent)

2. Finish: HuckGuard® coating

3.Depressed Huck mark and "360 Bolt Only" as shown for 5/8" diameter and up. Depressed Huck mark only for 1/2" diameter and under

4. Material: Low carbon steel

5. All dimensions nominal and subject to manufacturing tolerances



Metric Data and Dimensions

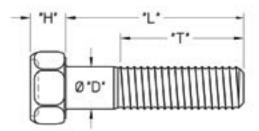
Metric Huck 360 Class 10.9 Bolt

Diameter (MM)		В	Н	D		Min. Ult.		
	A				<125 mm (4.92 in.)	>125 мм <200 мм	>200 мм (7.87 іл.)	Tensile kn
DT10	18	16	8	10	26			60.3
DT12	20	18	10	12	30			87.7
DT14*	24	21	11	14	34	40		120
DT16	27	24	13	16	38	44		163
DT20	34	30	16	20	46	52		255
DT24*	41	36	20	24	54	60	73	367
DT36	62	54	23	36		84	97	850

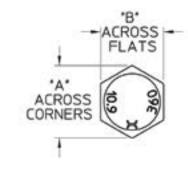
*Check for availability. Additional diameters available upon request



Example: M360H-DT10X045 is a Metric HUCK 360 fastener, Hexagonal head, 10mm Diameter, Length 45mm.



Lengths and Diameters										
Nom.Length		"L"—Underhead Length (MM)								
(мм)	(***)	DT10	DT12	DT14	DT16	DT20	DT24	DT36		
45	X045	45								
50	X050	50	50							
55	X055	55	55							
60	X060	60	60	60						
65	X065	65	65	65	65					
70	X070	70	70	70	70					
80	X080	80	80	80	80	80				
90	X090	90	90	90	90	90	90			
100	X100	100	100	100	100	100	100			
110	X110		110	110	110	110	110			
120	X120		120	120	120	120	120			
130	X130			130	130	130	130	130		
140	X140			140	140	140	140	140		
150	X150				150	150	150	150		
160	X160				160	160	160	160		
180	X180					180	180	180		
200	X200					200	200	200		
220	X220						220	220		
240	X240						240	240		
260	X260							260		
280	X280							280		
300	X300							300		



Notes

- 1. Finishes: Black oiled (no suffix) or Geomet (D1 suffix)
- 2. Raised or depressed Huck mark, 10.9, and the number 360 as shown
- 3. Material: Medium carbon alloy steel
- 4. All dimensions nominal and subject to manufacturing tolerances

HUCK

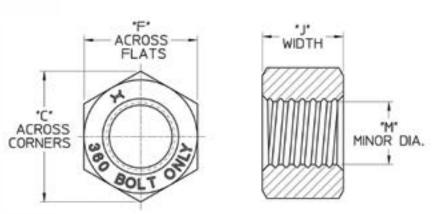
Metric Huck 360 Nut					
Diameter (MM)	С	F	J	М	Min.Ult. Tensile kn
R10	20.41	18	11.94	9.30	60.3
R12	23.52	21	14.48	11.15	87.7
R14	26.94	24	16.76	13.00	120
R16	30.38	27	19.05	14.76	163
R20	38.35	34	24.13	18.59	255
R24	46.28	41	28.70	23.30	367
R36	67.87	60	43.18	33.48	850

Additional diameters available upon request

Notes

- 1. Hardened washers recommended (per ASTM F436 or equivalent)
- 2. Finish HuckGuard® coating
- 3. Depressed Huck Mark and "360 Bolt Only" as shown for 16mm diameter and up. Depressed Huck mark only for 14mm diameter and under
- 4. Material: Low carbon steel
- 5. All dimensions nominal and subject to manufacturing tolerances







Howmet Fastening Systems

Industrial Division Brands

marson



CK



KEYSERT.







Huck, Marson, Recoil, Keysert, Camloc, Simmonds and Snep are trademarks of Howmet Aerospace Inc. and/or its subsidiaries.

North America

Waco Operations

PO Box 8117 8001 Imperial Drive Waco, TX 76714-8117 Tel: +1 800-388-4825 Fax: +1 800-798-4825 hfs.sales.waco@howmet.com

Tracy Operations

1925 North MacArthur Drive Tracy, CA 95376 Tel: +1 800-826-2884 Fax: +1 800-573-2645 hfs.sales.idg@howmet.com Kingston Operations 1 Corporate Drive Kingston, NY 12401 Tel: +1 800-278-4825 Fax: +1 845-334-7333 hfs.sales.kingston@howmet.com

Global

Telford Operations

Unit C, Stafford Park 7 Telford, Shropshire England TF3 3BQ Tel: +44 (0) 1952-290011 Fax: +44 (0) 1952-290459 thisales@howmet.com

Melbourne Operations

1508 Centre Road Clayton, Victoria Australia 3168 Tel: +613-8545-3333 Fax: +613-8545-3390 hfs.sales@howmet.com Suzhou Operations 58 Yinsheng Road, SIP Suzhou, Jiangsu 215126 China Tel: +86-512-62863800-8888

Tokyo Operations (Japan & Korea) 1013 Hibiya U-1 Bldg. Uchisaiwai-cho 1-1-7 Chiyoda-ku, Tokyo 100-0011 Japan Tel: +81-3-3539-6594 Fax: +81-3-3539-6585

hfsindustrial.com YouTube.com/HFSIndustrial

The information contained in this publication is only for general guidance, and is not intended to create any warranty, express, implied, or statutory; all warranties are contained only in Howmet Fastening Systems' written quotations, acknowledgments, and/or purchase orders. It is recommended that the user secure specific, up-to-date data and information regarding each application and/or use of such products.