

HuckLok® Blind Rivets

Double-Locking, Wide-Grip Fasteners for Superior Strength in a Broad Variety of Applications







HuckLok®

A Structural Bulbing Fastener Ideal for Joining a Broad Range of Materials with Variation of Grip Thicknesses.

Featuring a wide grip range and unique double-locking action, the HuckLok® structural blind rivet combines high shear strength and high pull-up force. Its double-locking action consistently secures the assembly from both sides, resulting in maximum hold and joint integrity. Its large, blind-side footprint prevents pull-through, even when joining a wide range of materials with varying grip thicknesses.

In addition, HuckLok's® positive mechanical core pin retention design ensures structural integrity and long joint life. Its breakaway ring design lets the shear ring settle into the appropriate catch groove, keeping pressure on the blindside and securing a consistent clamp throughout the entire wide grip range.

Designed to add efficiency to a wide range of joining applications, HuckLok blind rivets are easy to install in seconds. A quick visual review is all that is necessary to confirm the accuracy of the installation, since the installed HuckLok's core pin being flush on the head of the sleeve is proof of the success of the process.

Available Sizes:

3/16", 1/4"

Materials:

Steel

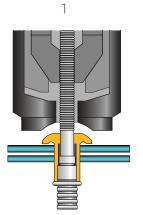
Headstyles:

Protruding, Truss, 100° Oval Flush

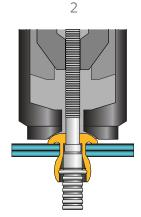




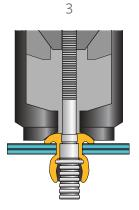
Installation Sequence



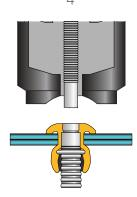
Insert the fastener into the hole and slip the installation tool over the pintail.



Press the trigger to initiate pulling action. As the tool pulls on the pintail, the shear ring feature on the pin pulls inside the sleeve fully expanding the diameter and drawing the work pieces together.

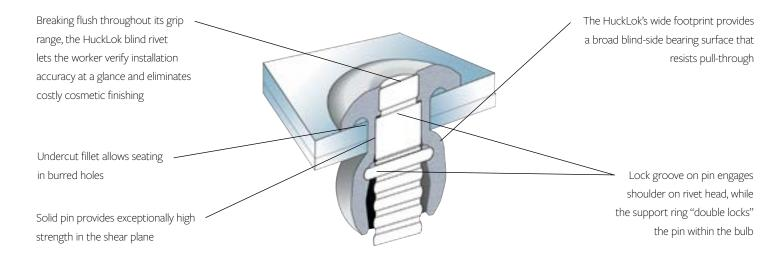


continued pulling on the pintail expands the sleeve to maximum allowable diameter. As the shear ring reaches the backside of the work piece it breaks and catches on the tapered annular grooves, keeping high pressure on the blind side of the work pieces as the pin continues to draw down inside the sleeve.



A solid circle lock between the pin and sleeve is formed just prior to the pin breaking flush with the sleeve head, completing the installation.

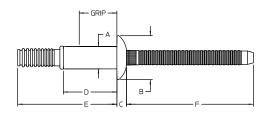
Secure, Fast Installation

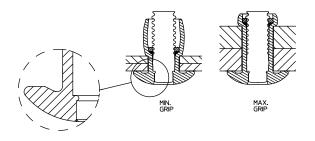




Data and Dimensions

Head Style Options





Faste	Fastener Dimensions											
DIAM.	PART NUMBER		GRIP RANGE	GRIP RANGE	HOLE		B MAX		С	D	E	F
	PROTRUDING	TRUSS	(IN)	(MM)	SIZE	ANOM	PROTRUDING	TRUSS	MAX	MAX	MAX	MIN
6	HKLP-R6-5	-	.062312	1.6 - 7.9	.191201	0.187	0.395	-	0.101	0.458	0.8555	0.988
(3/16")	HKLP-R6-7	-	.187437	4.7 - 11.1	.191201	0.187	0.395	-	0.101	0.583	0.9805	0.978
	HKLP-R8-6	HKLT-R8-6	.100375	2.5 - 9.5	.261272	0.253	0.530	0.592	0.122	0.560	1.019	1.082
	HKLP-R8-6X	HKLT-R8-6X	.080375	2.0 - 9.5	.261272	0.253	0.530	0.592	0.122	0.560	1.019	1.082
	HKLP-R8-X6	-	.160375	4.6 - 9.5	.261272	0.253	0.530	-	0.122	0.560	1.019	1.102
	HKLP-R8-7	HKLT-R8-7	.187437	4.7 - 11.1	.261272	0.253	0.530	0.592	0.122	0.622	1.081	1.065
(1/4")	HKLP-R8-10	HKLT-R8-10	.375625	9.5 - 15.9	.261272	0.253	0.530	0.592	0.122	0.810	1.269	1.065
	HKLP-R8-12	HKLT-R8-12	.500750	12.7 - 19.1	.261272	0.253	0.530	0.592	0.122	0.934	1.393	1.066
	HKLP-R8-14	HKLT-R8-14	.625875	15.9 - 22.2	.261272	0.253	0.530	0.592	0.122	1.060	1.519	1.065
	HKLP-R8-18	HKLT-R8-18	.875 - 1.125	22.2 - 28.6	.261272	0.253	0.530	0.592	0.122	1.310	1.769	1.065
	HKLP-R8-20	HKLT-R8-20	1.000 - 1.250	25.4-31.8	.261272	0.253	0.530	0.592	0.122	1.435	1.894	1.065

Installed Values - Ibf (Minimum)									
DIAM	DARTAUIARER	SHE		AR TEN		ISILE	RETENTION		
DIAM.	PART NUMBER		MIN	TYP	MIN	TYP	MIN	TYP	
6 (3/16")	HKLP	ALL GRIPS	1900	2500	1000	1300	150	450	
8 (1/4")	HKLP/HKLT	ALL GRIPS	3500	3800	1900	2200	300	650	





Materials and Finishes								
MATERIAL	SLEEVE	PIN	SLEEVE FINISH	PIN FINISH				
STEEL	Low Carbon Steel	Medium Carbon Steel	ZINC PLATE WITH CLEAR GOLD DYE OPTIONAL	ZINC PLATE WITH CLEAR GOLD DYE OPTIONAL				

Ordering Information

HKL(HEAD STYLE) – (MATERIAL) (DIAMETER) — (GRIP NUMBER) Example: HKLP-R6-5 is a Protruding Head HuckLok, Steel, 3/16" Diameter, 5/16" Grip

HEAD STYLE	PREFIX
PROTRUDING HEAD	Р
Truss Head	Т

MATERIAL	CODE
Steel	R
-	-

DIAMETER	CODE
3/16″	6
1/4″	8





Installation Tooling

Tooling Weight and Dimensions								
MODEL	TYPE	WEIGHT	LENGTH	HEIGHT	WIDTH			
BV4500-118	Battery	5 LBS	9.06″	9.42″	3.15″			
256	PNEUDRAULIC	11.1 LBS	7.9″	14.9″	6.3″			
2024*	PNEUDRAULIC	5.75 LBS	8.9″	12.6″	4.4″			
2480	HYDRAULIC	2.2 LBS	8.2″	6.6″	1.9″			
2581	HYDRAULIC	5.5 LBS	8.4″	7.1″	2.1″			

Installation Tools									
		BATTERYTOOLS PNEUDRAULIC TOOLS		HYDRAULIC TOOLING					
	SIZE	TOOL MODEL							
		BV4500-118	256	2024*	2480	2581			
NOSE ASSEMBLY	3/16″	99-3303	99-3327	99-3303	99-3303	99-3327			
	3/16″ & 1/4″	99-3487**	-	99-3487**	-	-			
	1/4″	99-3305	99-3328	99-3305	99-3305	99-3328			

^{*} Recommended

^{**} Not recommended for high volume production





Huck Pneudraulic Tooling



256

Designed for quick installation of fasteners, the 256 tool features optimum stroke for one-cycle fastener installation, and minimal moving parts. Comes with standard inline and offset nose assemblies, ranging from 4mm to 10mm.



2024

Designed for production volume fastening, the 2024 offers a number of outstanding features, including an ergonomically designed handle, plated piston rods and an efficient in-line piston. An extended piston version (2024L) is available and an optional vacuum assist pintail collection system (2024V) can be added.

Huck Hydraulic Tooling



2480

The Model 2480 is a very lightweight tool which provides for the high-speed installation of a wide range of HuckBolt and Huck blind bolt fasteners. The tool has only one moving part, resulting in outstanding reliability and minimal maintenance. The tight centerline-to-edge measurement of the Model 2480 and its light weight (2.21 pounds) allow for its use in limited clearance areas.



2581

The Model 2581 is a lightweight tool (only 6.58 pounds) designed for use in a wide range of high-speed production applications. With only one moving part, the tool provides for increased reliability and requires minimal maintenance. An offset piston design allows the Model 2580 to easily fit in limited clearance applications.

Huck Battery Tooling



BV4500-118

The Huck Range Force battery tool has an electronically adjustable pull force and long stroke to enable installation of structural and non-structural rivets and up to 1/4" two-piece HuckBolt fasteners.

Along with an 18V 5Ah battery, the Huck Range Force by Makita is a force to be reckoned with in portability, reliability and versatility.



Howmet Fastening Systems

Industrial Division Brands















Huck, Marson, Recoil, Keysert, Camloc, Simmonds and Snep are trademarks of Howmet Aerospace Inc. and/or its subsidiaries.

North America

Waco Operations

PO Box 8117 8001 Imperial Drive Waco, TX 76714-8117 Tel: +1 800-388-4825 Fax: +1 800-798-4825 hfs.sales.waco@howmet.com

Tracy Operations

1925 North MacArthur Drive Tracy, CA 95376 Tel: +1 800-826-2884 Fax: +1 800-573-2645 hfs.sales.idg@howmet.com

Kingston Operations

1 Corporate Drive Kingston, NY 12401 Tel: +1 800-278-4825 Fax: +1 845-334-7333 hfs.sales.kingston@howmet.com

Global

Telford Operations

Unit C, Stafford Park 7 Telford, Shropshire England TF3 3BQ Tel: +44 (0) 1952-290011 Fax: +44 (0) 1952-290459 thisales@howmet.com

Melbourne Operations

1508 Centre Road Clayton, Victoria Australia 3168 Tel: +613-8545-3333 Fax: +613-8545-3390 hfs.sales@howmet.com

Suzhou Operations

58 Yinsheng Road, SIP Suzhou, Jiangsu 215126 China Tel: +86-512-62863800-8888

Tokyo Operations (Japan & Korea)

1013 Hibiya U-1 Bldg. Uchisaiwai-cho 1-1-7 Chiyoda-ku, Tokyo 100-0011 Japan Tel: +81-3-3539-6594 Fax: +81-3-3539-6585

hfsindustrial.com YouTube.com/HFSIndustrial

The information contained in this publication is only for general guidance, and is not intended to create any warranty, express, implied, or statutory; all warranties are contained only in Howmet Fastening Systems' written quotations, acknowledgments, and/or purchase orders. It is recommended that the user secure specific, up-to-date data and information regarding each application and/or use of such products.